

#### MKS 04-0001 Common Terms and Operations

Molecular Knowledge Systems info@molecularknowledge.com Updated 2018-12-03

# Helpful Prerequisites

#### **Introductory Course**

This course does not require any prerequisite courses. However, general knowledge of physical property estimation, chemical structures and computer applications is expected.

#### **Additional Resources**

- 1. Estimating the Properties of Chemicals (video)
- 2. Estimating the Properties of Mixtures (video)

## **Topics Presented**

#### **Common Operations**

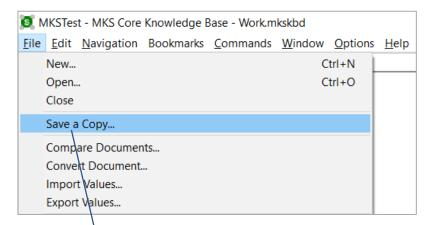
This course presents several terms and operations that are repeatedly used throughout Cranium and Synapse. These operations include navigation, editing data values, copying and pasting values, choosing units of measure, changing number formatting and printing.

- Basic Terminology
- Navigation
- Adding and Deleting Pages
- Editing Property Values
- Editing Special Characters
- Editing All Data Values
- Copying and Pasting Values
- Choosing Units of Measure
- Number Formatting
- Printing

# Create a Working Copy

The actions taught in this course will permanently change the contents of the database file being used. It is highly recommended that a 'working copy' of a knowledge base be used.

To create a working copy, open a knowledge base and then select the Save a Copy command from the File menu. Enter a name for the working copy. Open and use the working copy once the copy operation is complete.

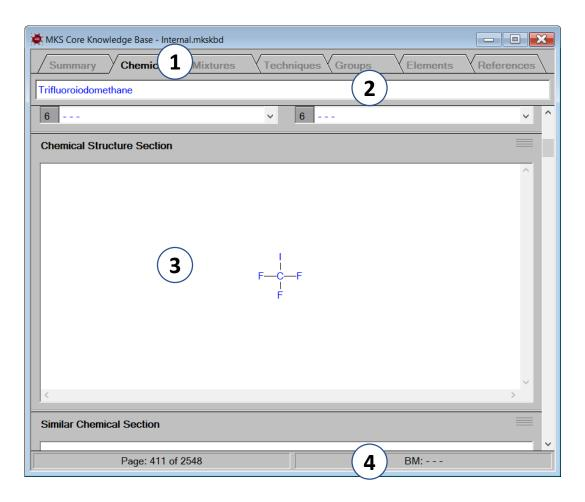


Save a copy of a knowledge base to be used for practice and experimentation.

# **Terminology: Document Window Structure**

Document windows are divided into several sub-windows called panes. A typical window contains the following panes:

- 1. Chapters Pane
- 2. Identifier Pane
- 3. Data Pane
- 4. Status Pane



# Terminology: Reference Book Analogy

Documents are presented in a format analogous to a printed reference book:

- 1. Documents are divided into chapters
- 2. Chapters contain pages.
- 3. Each page contains data and attributes about a single entity.

or	· ·	rature Dependent Se erty: Density, Liquid -			Data Values	
	Temp	X,1: Methanol	X,2: Methyl benz	X,3:		
	C	wt %	wt %	wt	g/cm3	_
1	25.000000	1.139754	98.860246		1.079600	^
2	25.000000	2.315391	97.684609		1.075650	
3	25.000000	5.661916	94.338084		1.062800	
1	25.000000	8.180155	91.819845		1.052970	
5	25.000000	12.531266	87.468734		1.036790	
3	25.000000	13.723549	86.276451		1.032550	
7	25.000000	19.354953	80.645047		1.013270	
3	25.000000	26.139242	73.860758		0.990920	~
	<			>	<	>
	1.08E+0 -	•				_

# **Terminology: Entities**

Cranium and Synapse and their documentation often use the term "entity" to refer to the objects used in each application. Examples of entities are shown in the lists to the right. Entities are typically displayed in document chapters.

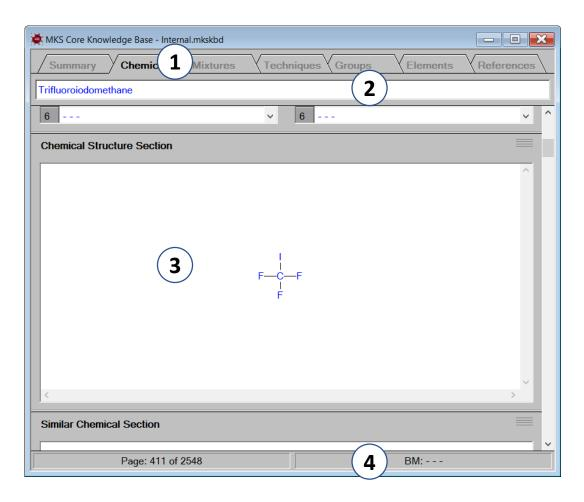
#### **Entity Examples**

Combinatorial Design	XY Data Set
Graphical Design	XY Graph
Triangular Graph	Function
Technique	Element
Reference	Mixture
Chemical	Report
Bookmark	Group

# Navigation: Terminology

Document windows are divided into several sub-windows called panes. A typical window contains the following panes:

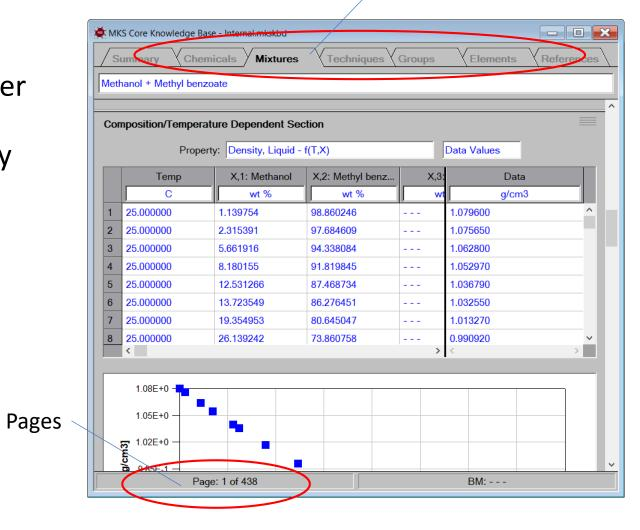
- 1. Chapters Pane
- 2. Identifier Pane
- 3. Data Pane
- 4. Status Pane



## Navigation: Chapters and Pages

Chapters

Because Cranium and Synapse's user interface is analogous to a printed reference book, navigation typically consists of changing chapters and turning pages.



# Navigation: Changing Chapters

To change to a diffe simply click the left the chapter's tab.

MKS Chemical

o a different chapter the left mouse button on	MKS Core Knowledge Base - Internal.mkskbd Summary Chemicals Mixtures Techniques Groups I
's tab.	Methanol + Methyl benzoate         Components Section
	Click the left mouse button on the
	chapter's tab
MKS Chemical Design Examples - Work.mkscdd	
Summary Functions Graphicals	Combinatorials
Example Combinatorial Chem Design 001	
Source Knowledge Base Section	

# Navigation: Changing Pages

From within a chapter, changing to a new page can be done using menu commands, toolbar buttons or keyboard shortcuts.

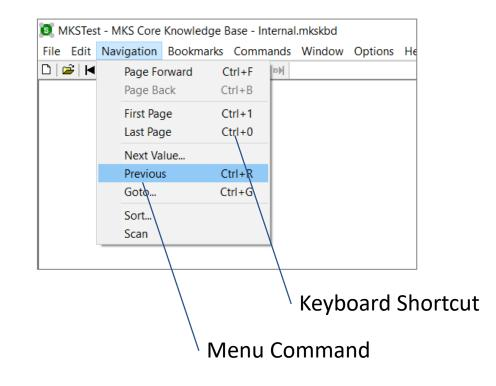
MKSTes	t - MKS Core	Knowledge E	Base - Interr	nal.mkskbd		
File Edit	Navigation	Bookmarks	Command	ds Window	Options	
	Page Fo Page Ba First Pag Last Pag	ack C ge C	Ctrl+F trl+B Ctrl+1 Ctrl+0			
	Next Va	lue				
	Previou	s C	trl+R			
	Goto	C	trl+G			
	Sort Scan					

o To Mixture		? ×
Attribute		
Identifier		~
Entities		ОК
(±)-Malic acid + Water	^	UK
1,2-Propylene glycol + Water		Cancel
1,4-Dioxane + Water		
1-Butanol + Ethanol + Water		Natas
1-Butanol + Water		Notes
1-Hexanol + Water		
1-Octanol + Water		
1-Propanol + Water		
2,2-Dimethyl-1,3-propanediol + Water		
2-Amino-2-methylpropanol + Water		
2-Aminoethanol + Water		
2-Butanol + Water		
2-Propanol + Water		
Acetic acid + n-Pentyl acetate + Water	~	
<	>	

## Navigation: Menu Commands and Shortcuts

Every chapter of every document has a Navigation menu. The menu's commands allow you to page forward and backward through the chapter. (If the chapter has no pages or only one page then most commands will be disabled.)

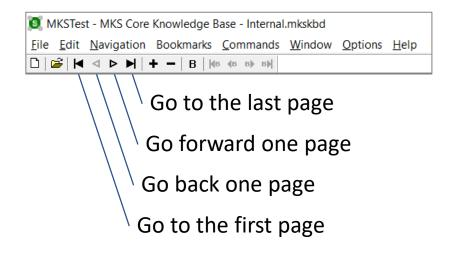
Associated with many menu commands is a keyboard shortcut shown to the right of each command.



## Navigation: Toolbar Buttons

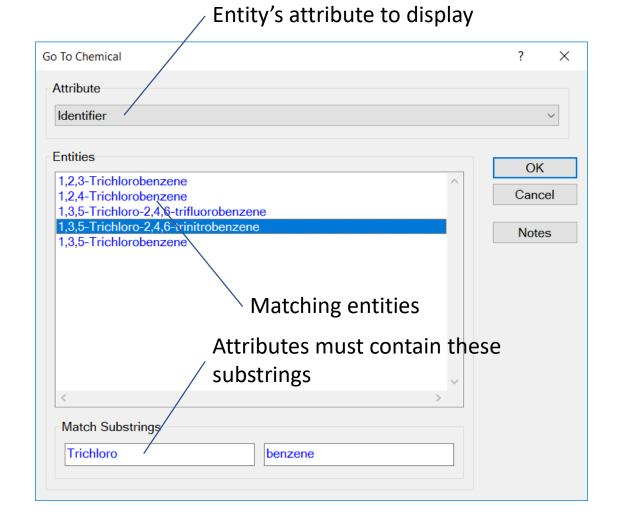
The toolbar contains four navigation buttons enabling. Simply pressing the button will run the navigation command.

Toolbar buttons may be disabled if the navigation operation cannot be performed, e.g., you cannot go back one page if you are on the first page of the chapter.



# Navigation: Go To Entity Dialog

The Go To Entity dialog gives you the ability to change to any page within the current document. You can select the page using the entity's name or, depending upon the entity's type, another attribute. For example, the Go To Dialog for the Chemicals chapter enables you to select by name, formula, synonym, etc.



# Navigation: Scan Dialog

The Navigation Menu's Scan command activates the Scan Dialog. This dialog will page forward through the current chapter displaying each entity.

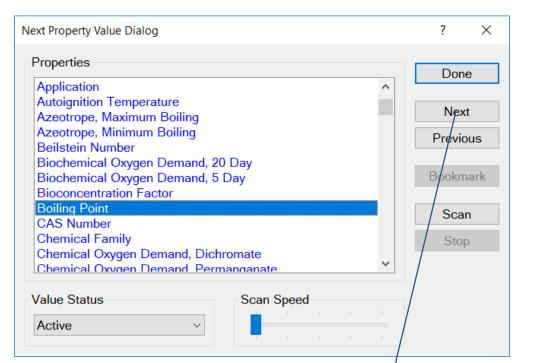
The speed at which pages are turned can be controlled by the dialog's slider control.

	MKS Core Kn	owledge Base - Internal.mkskbd		
	Summary	Chemic Mixtures Tech	niq Groups Elem	ents Referen
u's Scan	4-(4-Methoxy	phenyl)-2-butanone		
he Scan Dialog.	Descriptive	Information Section		<b>^</b>
forward	Formula:	C11H14O2	CAS #: 104-20-1	
chapter	Beilstein:		EC #: 203-184-2	
у.	RTECS #:	EL9085500	Merck:	
bages are	Synonyms S	Section		=
olled by the	1 Anisyla	cetone		^
l.		Number: 2672		
••		Number: 7.029		
	4			
Scanning	×			~
	rop Fast		BM: -	
		chap	ter is shown	

2018-11-28

## Navigation: Next Value Dialog

The Navigation Menu's Next Value command activates the Next Value dialog. This dialog enables you to go forward or backward to the next entity that has a value for the selected property.

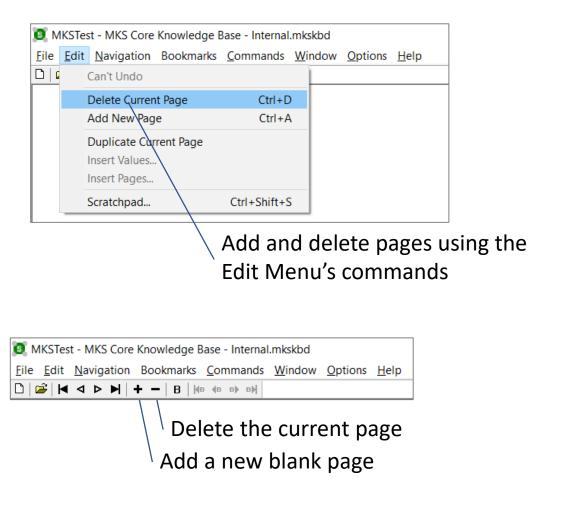


Pressing the Next button will display the next chemical that has a value / for the normal boiling point.

# Adding and Deleting Pages

To add a new entity to a document's chapter you simply insert a new, blank page and then enter the entity's information on that page.

Adding and deleting pages can be done using Edit menu commands, toolbar buttons and keyboard shortcuts.



# **Editing Property Values**

Click the left mouse button on a field, table or graph to edit its associated property.

After adding a new page you must enter property values. Property values are displayed in fields, tables and graphs.

To edit any of these property values, simply click the left mouse button on the field, table or graph.

> The application activates a data entry dialog tailored for the / property being edited.

	/	
💐 MKS Chemica	al Design Examples - Work.mkscdd	- 🗆 🔀
Summary	Functions Graphicals Combinatori Refe	rences
<u> </u>	/	
Source Know	wlodge Rose Section	^
	Enter Design's Identifier (Modified)	? ×
<u> </u>	Identifier	
Design Stru	R134a Replacement Design	
1	Source Information Reference: MKS Calculation or Derivation	Save
	Comments:	Cancel
data the	Dec 03, 2018 at 19:21:58 - MKS001 Value entered. Date Phrase Set	Show Ref
ited.		

# Data Entry Dialogs

Dialogs used for editing values typically have commands tailored for the particular property being edited. In addition, these dialogs perform numerous checks to ensure the values being entered are valid.

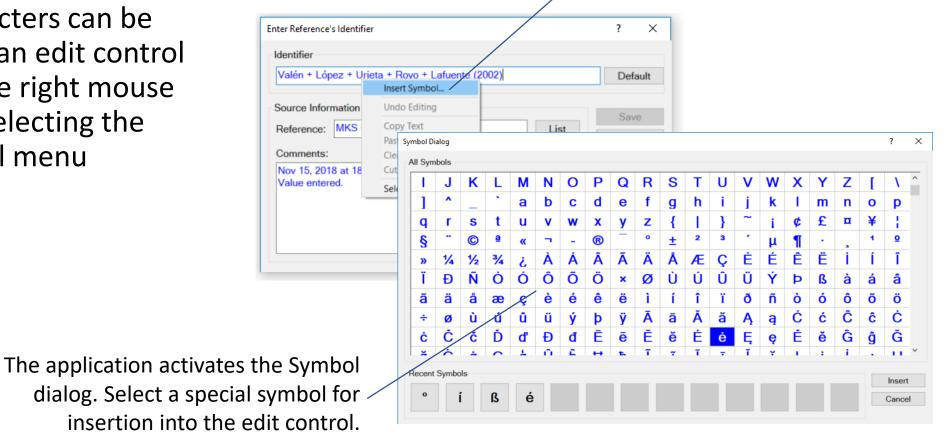
> Values for the temperature, pressure and composition are check for validity.

Enter the Mixture's Density, Liquid - f(T,P,X)	? ×
Composition (in original units)	Units: mol frac v
Methanol n-Butylamine 	X:     0.4983     ±     ^       X:     0.5017     ±
Molality/Molarity, Solvent	Molarity, Solution Density kg/m3 v
Datum (in original units)         Temp:       298.15       ±         Pres:       159.6       ±         Value:       0.777200       ±       0.000	Units: K ~ Units: bar ~ Units: g/cm3 ~
Source Information Reference: Papaioannou + Bridakis + Panayio Comments:	tou (1993) List OK & Next Cancel
Jul 16, 2013 at 12:45:05 - MKS001 Value entered.	Date Phrase X Default X Total Show Ref
Tailored comman	ds for each property.

# **Editing Special Characters**

Click the right mouse button in an edit control and select the Insert Symbol command.

Special characters can be entered into an edit control by clicking the right mouse button and selecting the Insert Symbol menu command.



# **Editing All Data**

It is very common that multiple values are available for a property's value. For example, many researchers have measured the boiling point of acetone.

Click the right mouse button in a field and choose the Edit All Data command to enter multiple property values.

	ige Base - Internal.mkskbd
	Chemicals Mixtures T
Ethane	
Critical Propertie	es Section
	Data
Tc: 32.170000	· /
Pc: 4.872000	
Vc: 0.145500	\Edit All Data
Zc: 0.279000	Adit Data
Triple Point Pro	Compile Values Internet Search
	Copy Special Copy Data
Tto:	Paste Special

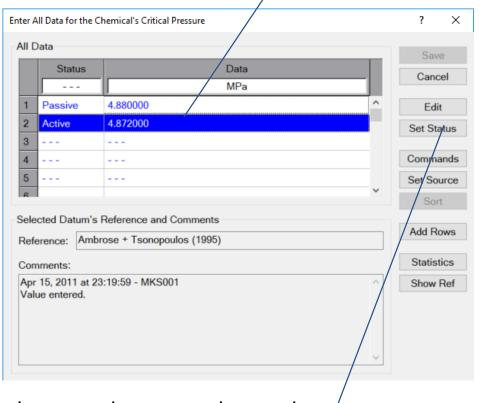
A green triangle in a field's upper right corner indicates that additional data is available for the property.

Select the Edit All Data command to add property values having different status.

# **Editing All Data**

Cranium and Synapse can store property values having four status values: active; passive; rejected; unknown.

Click the right mouse button on a field or table and select the Edit All Data command to activate the Edit All Data dialog. This dialog enables you to enter property values and set their status.



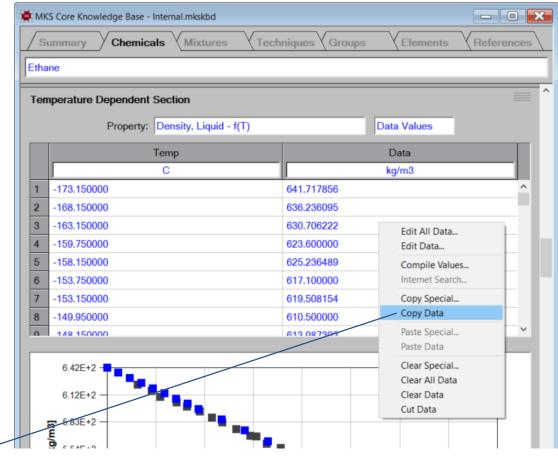
Edit property values.

Press the status button to change the status of the selected data to active, passive, rejected or unknown.

# **Copying and Pasting Values**

Property values must often be copied from one application and pasted into Cranium or Synapse. Clicking the right mouse button on a field, table or graph activates a commands window the provides several copy and paste commands.

> Click the right mouse button to active a menu containing copy and paste commands.



# **Copying and Pasting Values**

Values must often be pasted in a very specific order. For example, liquid density must be entered as set of temperature, value pairs.

The Paste Special menu command activates the Paste Special dialog that enables you to associate attributes with different data columns.

n a very	Required Attributes			ОК
quid	Temperature; Datur	m	Û	Cancel
t of	Click Column Heading	g to Map Attri	bute	
	Datum*	-		
	1 86.577	-40		^
nand	2 82.124	-4	Column's Attribute Mapping	? ×
lana	3 78.525	32		
log that	4 76.639	50	Column's Attribute ( * are required )	OK
-	5 74.571	68	Ignore Temperature*	Cancel
outes with	6 72.482	86	Temperature Accuracy	
	7 70.152	104	Datum Accuracy Reference	
	8 67.717	122	Comment	
	9 64.894	140		
	10 61.86	158		
	<			
	1			~
Ico the Dacto Spe	cial functionalit		/	
Jse the Paste Spe		ly lu		
associate attr	ibutes with spe	cific /		
	•			
colu	mns of data val	ues.		

# Scratchpad Dialog

Sometimes copied values must be significantly rearranged before they can be pasted. The Edit menu's Scratchpad command activates the Scratchpad dialog that provides functionality for values rearrangement.

	01	02	03	04	05	
1	42.264	376.347			· ^	Edit
2	42.259	376.335				Replace
3	51.089	489.000				
4	51.076	489.029				Clear
5	51.099	489.001				Clear All
6	51.081	488.901				
7	58.467	601.034				Undo
8	58.394	600.886				Cut
9		64.962	720.591			
10	\	64.907	720.290			Сору
11		64.889	719.912			Paste
12		64.868	717.043			Transpose
13	\	64.860	717.024			Function
14		76.442	962.158			
15		76.369	962.054			Statistics
16		76.350	962.152		· · · · · · · · ·	Regress
	<				>	Add Rows
ext	Delimiters	$ \rightarrow $		Paste Delimiter O	ptions	Add Column
T	ab 🗹 Space 🗌 (	Comma 🗋 Semic	olon Period	Process cons	secutive delimiters as one	

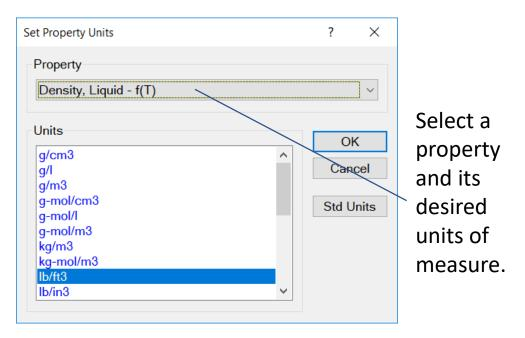
data values before pasting.

# **Choosing Units of Measure**

Data values are stored in their original units. However, the units in which values are displayed are specified by the user.

Selecting the Set Units command from the Options menu will activate the Set Property Units dialog. Select the property and its desired units of measure. Select the Set Units command from the Options menu to assign units of measure.





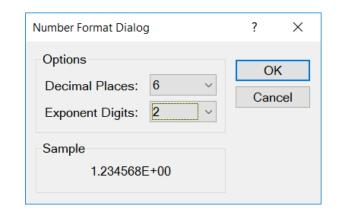
## Number Formatting

The format of displayed numbers, e.g., the number of decimal places, is changed by selecting the Number Format command from the Options menu.

The Number Format command activates the Number Format dialog enabling you to choose the number of decimal places and exponent digits in displayed values.

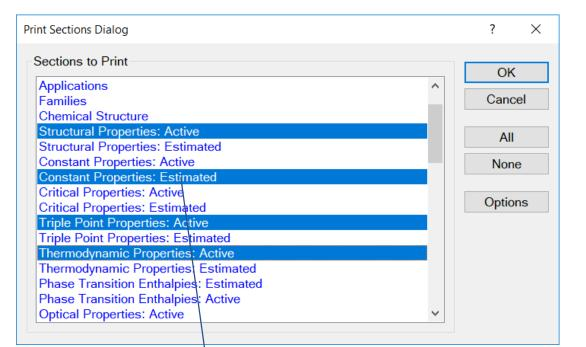
#### Select the Number Format command to change the format of displayed values.





# Printing

Each document provides commands for page setup, print preview and printing. A standard report format is used to print data, estimates, molecular structure, graphs, etc. When the Print command is selected from the File menu, the application will request the sections to be printed.



First select those sections who values you wish to print. Pressing the OK button will print the selected sections.

# Printing

Selecting the Print Preview command will also activate the Print Section dialog. However, selecting the desired sections and pressing the OK button will not print those sections. Instead a preview of the printed page will be displayed in the document's window.

nt	Knowledge Base - Work.mk		Zoom In	Zoom <u>O</u> ut	Close
IL	<u>Nextrage</u> rievrage	Two Fage	2001111	200111 <u>0</u> ut	Glose
	(±)-1-Phenylethanol				- 1
	Synonym s:				
	Value			Reference	·
	FEMA Number: 2685			1	·
	Flavis Number: 2.064			1	
	Methyl phenyl carbinol			1	- 1
	Chemical Structure				
		~ ~ ~	CH <sub>2</sub>		
		CH. I want			
		CH C-CH-CH <sub>2</sub>			
		сн с-сн-сн <sub>2</sub>			
		сн сн сн-сн <sub>2</sub> сн сн			
		chi chich2 chi chi			
		chillisc-ch-ch2 chilchich			.
	Constant Properties: Activ	ĊĦ <sub>ĸĊĦ</sub> ĸĊĦ			.
	Constant Properties: Activ Property	ĊĦ <sub>ĸĊĦ</sub> ĸĊĦ	Units	Reference	
	Property Dipole Moment	е <u>Value</u> 1.510954	Units debye	Reference 2	:
	Property Dipole Moment Acentric Factor	е <u>Value</u> 1.510854	debye	2	
	Property Dipole Moment Acentric Factor Mole cula rWeight	e Value 1.510954  122.167000	debye 	2	
	Propenty Dipole Moment Acentric Factor Mole outerWeight Melting Point	e Value 1.510954  122.1877000 15.600000	debye   C	2  2 2	
	Property Dipole Moment Acentric Factor Mole cula rWeight	e Value 1.510954  122.167000	debye 	2	
	Property Dipole Moment Acentric Factor Mole cular Weight Meiting Point Boiling Point	e Value 1.510954 	debye  C C	2  2 2 2	
	Property Dipole Moment Acentric Factor Mole out ar Weight Meting Point Boiling Point Glass Transition Temperature	B Value 1.510854  122.167000 19.500000 204.000000 	debye  C C K	2 2 2 2	
	Property Dipole Moment Acentric Factor Mole out ar Weight Meting Point Boiling Point Glass Transition Temperature	B Value 1.510854  122.167000 19.500000 204.000000 	debye  C C K	2 2 2 2	
	Property Dipole Moment Acentric Factor Molecula rWeight Meiting Point Boiling Point Glass Transition Temperature Radius of Gyration	e Value 1.510854  122.167000 19.500000 204.000000  4.131000E-10	debye  C C K	2 2 2 2	
	Property Dipole Moment Acentric Factor Molecular/Weight Meting Point Boiling Point Glass Transition Temperature Radius of Gyration References	e Value 1.510954  122.167000 19.500000 204.000000  4.131000E-10	debye  C C K m	2 2 2 2 2 2 2	
	Property Dipole Moment Acentric Factor Melecular/Weight Meting Point Boiling Point Glass Transition Temperature Radius of Gyration References 1) "Sigma-Aldrich Chemical Catalog	е Value 1.510854 1.510854 1.22,167000 19.500000 204.000000 4.131000E-10	debye  C C K m roperties of Pure Ch	2 2 2 2 2 2 2	-
	Property Dipole Moment Acentric Factor Molecular/Weight Meting Point Boiling Point Glass Transition Temperature Radius of Gyration References 1) "Sigma-Addrich Chemical Catalog 2) T.E. Daubert and R.P. Damer. "	е Value 1.510854 1.510854 1.22,167000 19.500000 204.000000 4.131000E-10	debye  C C K m roperties of Pure Ch	2 2 2 2 2 2 2	-
	Property Dipole Moment Acentric Factor Molecular/Weight Meting Point Boiling Point Glass Transition Temperature Radius of Gyration References 1) "Sigma-Addrich Chemical Catalog 2) T.E. Daubert and R.P. Damer. "	е Value 1.510854 1.510854 1.22,167000 19.500000 204.000000 4.131000E-10	debye  C C K m roperties of Pure Ch	2 2 2 2 2 2 2	-
	Property Dipole Moment Acentric Factor Molecular/Weight Meting Point Boiling Point Glass Transition Temperature Radius of Gyration References 1) "Sigma-Addrich Chemical Catalog 2) T.E. Daubert and R.P. Damer. "	е Value 1.510854 1.510854 1.22,167000 19.500000 204.000000 4.131000E-10	debye  C C K m roperties of Pure Ch	2 2 2 2 2 2 2	
	Property Dipole Moment Acentric Factor Molecular/Weight Meting Point Boiling Point Glass Transition Temperature Radius of Gyration References 1) "Sigma-Addrich Chemical Catalog 2) T.E. Daubert and R.P. Damer. "	е Value 1.510854 1.510854 1.22,167000 19.500000 204.000000 4.131000E-10	debye  C C K m roperties of Pure Ch	2 2 2 2 2 2 2	
	Property Dipole Moment Acentric Factor Molecular/Weight Meting Point Boiling Point Glass Transition Temperature Radius of Gyration References 1) "Sigma-Addrich Chemical Catalog 2) T.E. Daubert and R.P. Damer. "	е Value 1.510854 1.510854 1.22,167000 19.500000 204.000000 4.131000E-10	debye  C C K m roperties of Pure Ch	2 2 2 2 2 2 2	-
	Property Dipole Moment Acentric Factor Molecular/Weight Meting Point Boiling Point Glass Transition Temperature Radius of Gyration References 1) "Sigma-Addrich Chemical Catalog 2) T.E. Daubert and R.P. Damer. "	e Value 1.510954  122.167000 19.500000 204.000000  4.131000E-10  2hy sical and Thermodynamic P Washington, DC, USA, Year 1	debye  C C K m roperties of Pure Ch	2 2 2 2 2 2 2	-
	Property Dipole Moment Acentric Factor Molecular/Weight Meting Point Boiling Point Glass Transition Temperature Radius of Gyration References 1) "Sigma-Addrich Chemical Catalog 2) T.E. Daubert and R.P. Damer. "	е Value 1.510854 1.510854 1.22,167000 19.500000 204.000000 4.131000E-10	debye  C C K m roperties of Pure Ch	2 2 2 2 2 2 2	-

#### **Questions or Comments**

# info@molecularknowledge.com www.molecularknowledge.com

**Thank You**